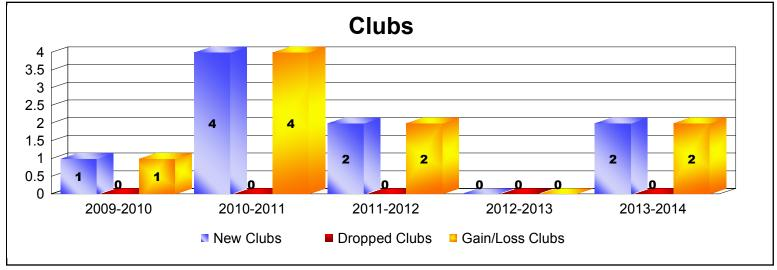
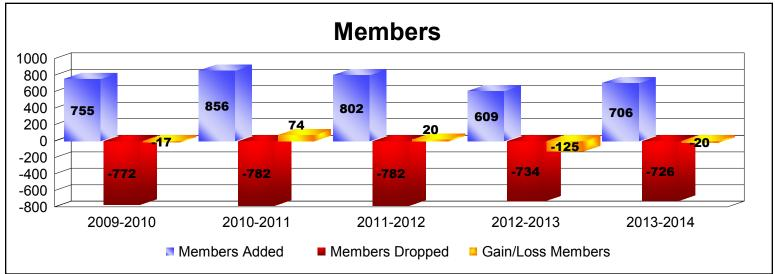
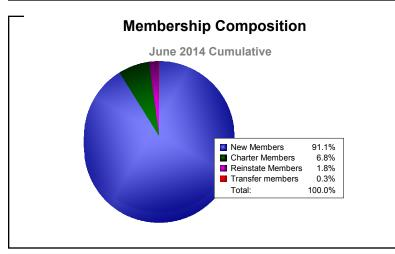
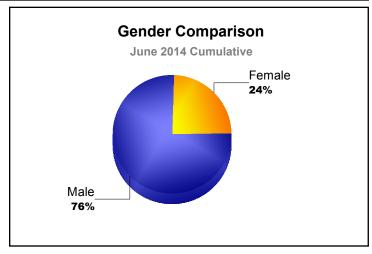
District 355 C
As of June 2014 Cumulative

Year	New Clubs	Dropped Clubs	Gain/ Loss Clubs	New Members	Charter Members	Reinstate Members	Transfer Members	Total Member Added	Total Members Dropped	Gain/ Loss Members
2009-2010	1	0	1	663	66	17	9	755	-772	-17
2010-2011	4	0	4	716	116	21	3	856	-782	74
2011-2012	2	0	2	735	54	11	2	802	-782	20
2012-2013	0	0	0	596	3	7	3	609	-734	-125
2013-2014	2	0	2	643	48	13	2	706	-726	-20
Average	2	0	2	671	57	14	4	746	-759	-14









MBR0065 Page 1 of 1 9/2/2014 12:31:21PM